


Content

- Page 4 Operational and strategic highlights for nine months



About CleanR Grupa

CleanR Grupa (hereinafter also – the Group) is a group of leading companies in the environmental services sector in Latvia. Group's companies provide daily services of waste management, premises cleaning, roads and urban maintenance, as well as the realm of property management to over 50 thousand customers all over the country in total servicing more than half a million of population of Latvia. With the use of innovative, digital, tailor-made solutions, we provide top-quality products and services, superior customer service while also making sure we take sincere care of the environment.



Market leader no.1

in waste management, commercial cleaning, and urban environment management

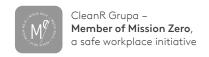
- O 100% local capital company
- **>50 000** customers
- O >500 000 serviced people in Latvia
- >1500 employees

- Full waste management cycle from collection to sorting to recycling
- O Highest level of digitalization in the environmental services industry in Latvia
- O Leader in sustainable and climate-neutral solutions









In focus: regional expansion in urban services segment and circular economy

The first nine months of 2023 for CleanR Grupa were marked by geographical business expansion which allowed the Group to strengthen its position in the urban services segment. Since July, Vizii Urban, the Group's urban environment maintenance company, has been providing its cleaning services in the town of Sigulda, and since August—in the town of Bauska. In the summer, Vizii Urban also took care of the Baltic Sea seashore at the length of 30 km—in the towns of Jūrmala and Liepāja, as well as the Vakarbuļļi beach in Riga—coastal areas highly popular with the inhabitants. From the Jūrmala beaches alone, the company removed 435 tons of trash this summer

In the summer of 2023, Vizii Urban was signed as the main partner of the National Song and Dance Festival with respect to the tidying of the festival venues in Mežaparks and the Daugava stadium. During the 12 days of the festival, more than 40 of our employees worked round the clock to keep the venues neat and tidy for the participants and spectators.

In the field of municipal waste management, we focused on the implementation of circular solutions. Two of the Group's subsidiaries—CleanR and Zaļā josta—carried out a highly successful campaign called Tīrmāja (Clean House) promoting waste separation in Riga, the Ropaži municipality, Ķekava, and Jūrmala, particularly focusing on the collection of textiles and electronics. CleanR continued investing in the modernization infrastructure—in September, the company set up two underground garbage sites for separate municipal waste collection in Jūrmala. At the same time, CleanR continued installing underground waste containers in the country's capital, with an aim to set up a total of 34 underground waste collection sites by the end of the year. In addition, this summer CleanR tested the use of a modern, user-friendly waste collection solution widely used on the beaches around Europe—semi-hidden containers—on the beaches of Dubulti and Majori. During the pilot project, a total of eight such garbage bins were installed. In the future, the company may consider installing such containers in other municipalities where it provides its waste management services.

In August this year, the Group's subsidiary companies CleanR and Zaļā josta took part in the Riga City Festival by offering the city's residents and guests informative and educational activities on zero-waste lifestyle, waste sorting, and responsible attitude toward the environment in several of the city's neighborhoods.

In the third quarter of this year, modernization works were started at the "CleanR Verso" construction and industrial waste sorting area "Nomales", as a result of which new infrastructure will be built in 2024 and new technologies for more efficient construction waste sorting and processing will be purchased.

In the first nine month of 2023, the Group also invested in activities promoting climate neutrality. To reduce its environmental impact, CleanR Grupa acquired 20 new electric vehicles thus increasing the share of electric passenger cars across the Group's companies to 42%. It significantly exceeds the overall figure for Latvia, where only 0.5% of the cars are powered by electricity. Also, the Group seeks to expand the use of alternative energy for its heavy vehicles, increasingly giving preference to practically the only green energy source available in Latvia for trucks—compressed natural gas—, as well as upgrading its vehicle fleet to meet the highest ecological standards.

For the Group, the summer of 2023 was also marked by the implementation of several of its sponsorship and support projects. One of the projects was the Leadership School organized by Junior Achievement Latvia, which brought together the youth from 15 schools around the country. Among other things, the pupils faced several CleanR Grupa-posed challenges related to climate neutrality and sustainability and had to seek solutions that promote waste sorting. Likewise, with the support of CleanR, students at the Latvian University of Life Sciences and Technologies also sought alternative waste sorting solution at a Green-tech hackathon. In addition, CleanR continued supporting the twenty-four-hour basketball tournament Krastu mačs, a long-lasting basketball event happening during the Riga City Festival, and, over the summer, encouraged the youth to lead a responsible lifestyle at Ghetto Games, the largest street sport and street culture movement. Also, to reduce waste generated by the fashion industry, CleanR Grupa supports Backdoor Market—a sustainable streetwear community and brand creating clothes and accessories using zero-waste and upcycling methods. The brand focuses on high-quality materials, recycling by-products generated during production.











Financial performance -

sustained positive growth



CleanR Grupa ended the nine-months period with results which not only meet but also exceed the set goals. The revenues generated over the three quarters of 2023 have grown by 40.7% to a total of EUR 70.7 million, compared to the same period in 2022. EBITDA has increased by EUR 5.3 million or 61%, reaching EUR 14 million. The gross profit margin in the first three quarters of 2023 grew by 5 percentage points (in the three quarters of 2023—19.6%, in the three quarters of 2022—14.6%). The largest share of the revenues was derived from the waste management business.

CleanR Grupa continues investing in modern and automated waste sorting technology and sites, as well as in acquisition of vehicles and modernization of infrastructure, which allows it to run sustainable operations and ensures positive financial results in the future.

Revenue growth by

41%

Gross profit margin

20%

EBITDA EUR

14 million

Strong equity position

55%

FINANCIAL COVENANTS	30 Sep 2023	REQUIREMENTS
Interest Coverage Ratio	12	>3
Equity Ratio	55%	>30%
Net Debt Leverage Ratio	-0,05	MAX 3,5

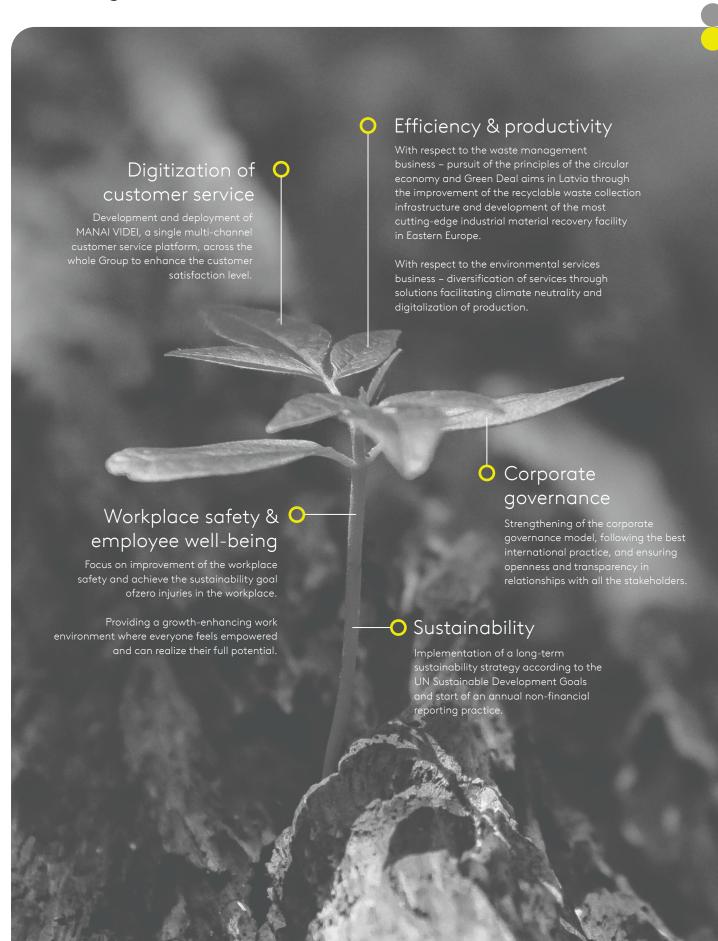




JUTA JĀKOBSONE Group's Chief Financial and IT Officer

2023

A year of dynamic growth amid tough economic climate




Income Statement

UR	01.01.202330.09.2023.	01.01.202230.09.2022
Revenue	70 651 433	50 220 746
Cost of sales, cost of goods sold, cost of services rendered	(56 771 617)	(42 904 184
Gross profit	13 879 816	7 316 56
Selling expenses	(1 074 476)	(559 445
Administrative expenses	(6 071 194)	(3 500 888
Other operating income	2 733 529	1 571 43
Other operating expenses	(1 182 387)	(722 408
Revenue from participation	681 939	480 12
EBIT	8 967 227	4 585 38
Interest income and similar income	143 620	1 79
nterest expenses and similar expenses	(1 213 770)	(123 15)
Corporate income tax	(135 731)	(126 794
Net profit for the period	7 761 346	4 337 22
Share of profit of minority stockholders	1 294 110	397 22
EBITDA	13 959 783	8 657 46



Statement of Financial Position

Assets, EUR	30.09.2023.	30.09.2022.
Non-current assets		
Intangible assets	9 096 989	6 931 878
Tangible assets	28 511 013	25 681 066
Long-term financial investments	6 562 361	12 337 128
Total non-current assets	44 170 363	44 950 072
Current assets		
nventories	2 080 433	1 180 799
Receivables and other current assets	16 836 187	10 551 425
Cash and bank	19 082 174	4 996 544
Total current assets	37 998 794	16 728 768
Total assets	82 169 157	61 678 840




Statement of Financial Position

Eguity and Liabilities, EUR	30.09.2023.	30.09.2022
Equity		
Share capital	346 000	346 00
Revaluation reserve for long-term investments	5 870	
Retained earnings	40 124 437	38 442 49
Non-controllin Interests	4 970 979	1 953 75
Total equity	45 447 286	40 742 25
Total provisions	262 476	209 93
Non-current liabilities		
Loans and borrowings	17 192 156	3 488 84
Other non-current liabilities	6 656 754	5 955 45
Total non-current liabilities	23 848 910	9 444 30
Current liabilities		
Loans and borrowings	1 165 315	2 058 84
Trade payables	5 660 766	4 600 23
Taxes and social insurance payments	1 924 628	1 056 78
Other liabilities	3 859 776	3 566 48
Total current liabilities	12 610 485	11 282 35
Total equity and liabilities	82 169 157	61 678 84




Statement of changes in equity

EUR	Share capital	Revaluation reserve for long-term investments	Retained earnings/ (accumulated loss)	Current year's profit/ (loss)	Non- controlling interests	Total
As at 31 December 2021	346 000	-	29 797 086	5 425 409	1758 436	37 326 931
Transfer of prior year's profit/ (loss)	-	-	5 425 409	(5 425 409)	-	-
Dividends	-	-	(4 664 000)	-	(201 908)	(4 865 908)
Acquisition of subsidiary company	-	-	-	-	1774 835	1774 835
Profit/ (loss) for the year	-	-	-	4 473 036	387 238	4 860 274
As at 31 December 2022	346 000	-	30 558 495	4 473 036	3 718 601	39 096 132
Transfer of prior year's profit/ (loss)	-	-	4 473 036	(4 473 036)	-	-
Dividends	-	-	(1 220 000)	-	(194 062)	(1 414 062)
Acquisition of subsidiary company	-	-	(154 330)	-	152 330	(2 000)
Revaluation reserve	-	5 870	-	-	-	5 870
Profit/ (loss) for the year	-	-	-	6 467 236	1 294 110	7 761 346
As at 30 September 2023	346 000	5 870	33 657 201	6 467 236	4 970 979	45 447 286



Transactions with related parties

30.09.2023, EUR	Intra-group entities¹	Companies controlled by beneficial owner ²	Other related parties ³
Receivables from related parties:			
Loans issued	3 049 935	-	-
Trade and other receivables	14 784 626	985	71 578
Borrowings and payables:			
Loans received	3 049 935	-	750
Trade and other payables	14 784 626	-	-
30.09.2023, EUR	Intra-group entities¹	Companies controlled by beneficial owner ²	Other related parties ³
Income and expenses:			
Sales to related parties	13 124 446	3 312	509 339
Purchases from related parties	(13 124 446)	(170 000)	(662 185)
Interest income	136 039	-	-
Interest expense	(136 039)	-	-



¹ Intra-group entities: Subsidaries of AS CleanR Grupa

 $^{^{2}}$ Companies controlled by the beneficial owner: cooperation partners

³ Other related parties are entities which are under control or joint control of the shareholders of the Group, but not part of the Group



Investor contacts



Inta Liepa Member of the Group`s Management Board Legal affairs



Agita Baltbarde

Member of the Group's Management Board

Corporate Governance and Sustainability